# Ten Little School Children



Read the beginning of the poem below:

Ten little school children standing in a line, One caught cold, then there were nine.

Nine little school children standing near the gate, One tripped over, then there were eight.

#### Task

Your task is to continue the poem until only one child is left. Remember to make your poem rhyme in the same way as above.

#### Ten Little School Children

Collect as many words as you can which rhyme with these numbers:

Seven - heaven, Devon, eleven
Six - fix, ticks
Five -
Four -
Three -
Two -
One -

Now that you have planned your rhyming words, spend some time writing up your own version of the poem. Please read through an example of a completed poem below.

#### <u>Ten Little School Children – An Example.</u>

Ten little school children standing in a line, One caught a cold, then there were nine.

Nine little school children standing near the gate, One tripped over, then there were eight.

Eight little school children on holiday in Devon,

One went to go surfing, then there were seven.

Seven little school children foraging for sticks, One hurt his finger, then there were six.

Six little school children going for a drive,

One stopped at their friends, then there were five.

Five little school children dancing on the floor,

One got a blister, then there were four.

Four little school children munching on some Brie,

One ate too much, then there were three.

There little school children shouting out 'Boo'!

One got too scared, then there were two.

Two little school children having lots of fun,

One had to stop for lunch, then there was one.

One little school child wanting to be a hero,


They went to go and help someone, then there was zero!


If you feel you need to practice rhyming feel free to work your way through these activities:

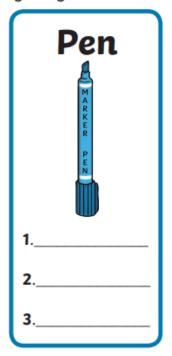


#### **Rhyming Words**


For each of the below words, find 3 rhyming words.







### Snake



1.\_\_\_\_

2.

3.\_\_\_\_

## Meat



1.\_\_\_\_

2.\_\_\_\_

3.\_\_\_\_

# Slug



1.\_\_\_\_\_

2.

3.\_\_\_\_

### Wall



1.\_\_\_\_

2.

3.\_\_\_\_

# Dig



1.

**2**.

3.\_\_\_\_

#### Tree



1.

2.

3.\_\_\_\_